Door Management Alarm

The ES4200 is a multifunctional door monitoring device that combines the best features and functions of DSI's door prop and exit alarm product lines into one easy-to-use master unit. Field selectable alarm timing, and input/output options are sure to make the ES4200 the product of choice.



ES4200 Series

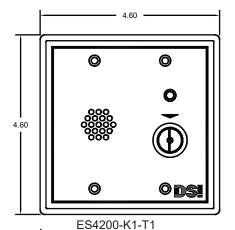


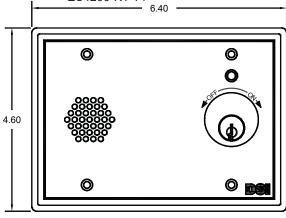
- Aesthetically pleasing design
- Compatible with all access control systems
- Can be used as a stand-alone product
- Field selectable alarm timing and alarm delay option
- Field selectable high or low level sounder
- 12-24 VAC/VDC operation
- Easy installation
- Encourages employees to maintain access control procedures
- Reset/bypass key switch and remote input
- Visual status indicator
- Incorporates form C output relays
- Supports door supervision

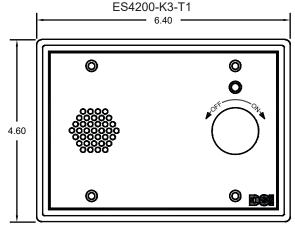


Designed Security, Inc. 302 Detex Drive New Braunfels, TX 78130 800-272-3555 512-321-4426

www.dsigo.com dsi@dsigo.com







ES4200-K4-T1

reference dimensional information

PRODUCT DESCRIPTION

The ES4200 provides complete monitoring of access control points by offering door prop/door held and intrusion/door forced detection. These alarms are designed to complement card reader and access control systems and will interface with electronic locks, produce audible warnings and reduce nuisance alarms by encouraging user compliance with access control procedures.

ELECTRICAL SPECIFICATIONS

Power: 12-24 VAC/VDC @ 250 mA

Local Control: Keyswitch for Unit Reset/Bypass

Control Input: N/O or N/C Alarm Shunt

N/C Door Contact

N/O Remote Reset/Bypass Voltage Sense Shunt

Control Output: N/O and N/C Bypass/Keyswitch Status

N/O and N/C Door Contact Status N/O and N/C Door Prop Alarm Status N/O and N/C Intrusion/Tamper Alarm Status Remote LED (used with ES450 output)

Adjustment: Auto Reset 0 seconds - 5 minutes or Manual Reset

Alarm Delay 0 seconds - 5 minutes or Infinite

Silent Time 0 seconds - 90 minutes

Alarm: Field selectable

High - 103 dB @ 3 ft Low - 96 dB @ 3 ft

MECHANICAL SPECIFICATIONS

Dimensions: ES4200-K0, K1, K2, K5, K6 4.6"w x 4.6"h x 2.30"d

ES4200-K3, K4, K7 6.4"w x 4.6"h x 2.30"d

Key Switch: Double Bit (K1) SPST

Barrel (K2) SPST
Rim hardware with cylinder (K3) DPDT
Rim hardware without cylinder (K4) DPDT
Medeco (K5) DPDT
Single bit key switch (K6) DPDT
Rim with small format interchangeable DPDT

core cylinder (SFIC) (K7)

Finish: Painted - DSI Beige



A Detex Company

Designed Security, Inc. 302 Detex Drive New Braunfels, TX 78130 800-272-3555 512-321-4426

www.dsigo.com dsi@dsigo.com